

AMTRON[®] PROFESSIONAL+ E

WALLBOX FOR ELECTRIC VEHICLES





MENNEKES AMTRON® designed for private and semi-public use



Variants

	3G / 4G modem
LAN (RJ45)	LAN (RJ45)
MID energy meter	MID energy meter
RFID system	RFID system
DC leakage detection	DC leakage detection
LED status display	LED status display
AMTRON Professional E	AMTRON Professional+ E
Charging socket type 2 with hinged lid	

	Order no.		Order no.
7,4 / 22 kW	1374402	7,4 / 22 kW	1376402

7,5 meter permanently connected charging cable with connector type 2 (version "C2")

	Order no.		Order no.
7,4 / 22 kW	1374202	7,4 / 22 kW	1376202



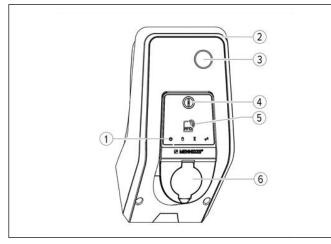


Product features

- Overall
 - Mode 3 charging acc. to IEC 61851
 - Vehicle connectors and charging socket acc. to IEC 62196
 - Charging power up to 7,4 kW (1ph) / 22kW (3ph)
 - MID certified energy meter
 - Unlocking function in case of grid failure (for devices with charging socket type 2)
 - Status information through LED info bar
 - Integrated cable suspension
 - Welding detection: two additional terminals for controlling an externally installed shunt opening release, which can disconnect the charging point in case of a fault (welding contactor).
 - This function is only needed in certain countries.
- Authorisation via a backend system or RFID card
 - (ISO 14443A / MIFARE classic and MIFARE DESFire)
- Communication
 - Locally networkable via LAN (RJ45)
 - Backend connection with optional integrated mobile radio (Micro-SIM, 3G (UMTS) / 4G (LTE)) or locally internet (LAN)
 - Compatible with OCPP 1.5s and OCPP 1.6s+j
 - Backend connection for up to 50 charging points over one SIM card
- Load management
 - Dynamic and phase-accurate load management for up to 100 charging points
 - Connection of an external MODBUS TCP energy meter for the local blackout protection
- Protection device
 - DC leakage detection > 6mA
- Enclosure
 - Enclosure made of AMELAN[®]

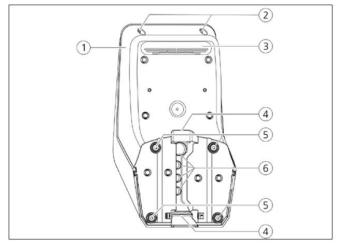
Assembly

Front view



- 1. LED info bar
- 2. Upper enclosure section
- 3. Inspection window for energy meter
- 4. Multifunction button (without function)
- 5. RFID card reader
- 6. Charging socket type 2¹⁾
 - ¹⁾ depending on the variant

Rear view



- 1. Lower enclosure part
- 2. Fastening screws for upper housing part
- 3. Passive ventilation
- 4. Recess for supply line/ cable duct
- 5. Fastening holes
- 6. Cable entries

Compatible energy meters for blackout protection

MENNEKES recommends the use of the following devices:

Siemens PAC 2200:

- Indirect measurement via a transformer (5 A):
 - 7KM2200-2EA30-1JA1 (with MID-certification)
 - 7KM2200-2EA30-1EA1 (without MID-certification)
- Direct measurement (up to 65 A):
 - 7KM2200-2EA40-1JA1 (with MID-certification)
 - 7KM2200-2EA40-1EA1 (without MID-certification)

Phoenix EEM-MB371-EIP 2907976:

This energy meter also allows a direct connection of Rogowski coils.

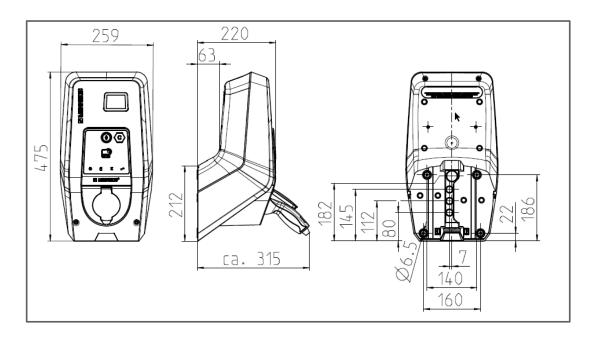
Technical data

Type-dependent data		Professional+ E	
Rated voltage $U_N[V]$ AC ± 10%		400	
Rated frequency f _N [Hz]		50	
Rated Current InA [A]		32	
Max. backup fuse [A]		32	
Max. charging capacity mode 3 [kW]		7,4 / 22	
Rated current of charging point mode 3 I _{nc} [A]		32 - 1 / 3ph	
Terminal strip supply line	Nominal cross section	10 mm ²	
	Rated cross section	rigid 5 x 10 mm ² flexible 5 x 6 mm ²	
	Tightening torque	max. 1,8 Nm	
Rated insulation volta	ige U _i [V]	500	
Rated impulse withsta	and voltage U _{imp} [kV]	4	
Rated short circuit cu	rrent I _{cc} [kA]	10	
Rated diversity factor	RDF	1	
Earth system		TN / TT	
EMC classifikation		A+B	
Protection class		II	
Degree of protection		IP 44: Permanently attached charging cable P 54: Charging socket type 2 with hinged lid	
Overvoltage category		III	
Resistance to mechanical impact		IK 10	
Pollution degree		3	
Setting up		Indoor or outdoor	
Condition of installation		Stationary equipment	
Usage		ACSEV	
Mounting method		Wall mounted	
Dimensions H x W x D [mm]		475 x 259 x 220	
Weight [kg]		7 - 11	
Control fuse (MCB)		6A, 2p, characteristic B	
Standard		DIN EN 61851-1, DIN IEC / TS 61439-7	


Environmental conditions	
Ambient air temperature	-25+40 °C
Average temperature within 24 hours	< 35 °C
Altitude	Max. 2000m above sea level
Relative humidity	Max. 95 % (non-condensing)



Dimensions [mm]



Mounting distance [mm]





MENNEKES

Elektrotechnik GmbH & Co. KG

Aloys-Mennekes-Straße 1 57399 KIRCHHUNDEM GERMANY

info@MENNEKES.de

www.MENNEKES.de

www.chargeupyourday.de